


Spheroline[®] SLP 120 E

The affordable polisher







Introducing the Spheroline[®] SLP 120 E

Excellent performance-investment ratio, uncompromised form accuracy and perfect reproducibility – this has been the target we developed a new polisher for.

Our solution: The SLP 120 E – a high-quality polisher with integrated correction and automated setup routines. With the integration of a correction spindle mounted in parallel to the workpiece spindle, precise and convenient tool correction is guaranteed.

The setup can be done easily and in virtually no time using the Auto Teaching feature. Additionally, the machine's high efficiency is supported by a compact design, with good access to the work space and easy operation.





Design basics

The basis for the high form accuracy, surface quality and process stability is set by the machine's kinematics resting on a machine bed specifically designed for high stiffness and stability. The kinematics combines three axes as well as the workpiece, polishing and correction spindles.

The modern microprocessor CNC control system SINUMERIK 840 Digital drives the AC servo drives, ensuring consistently high accuracy during the polishing and correction. The controller checks and adjusts all parameters as process times, working pressures, oscillation speed of the polishing process etc. Multi-step processing can be performed and parameters can individually be adjusted.

The work space is designed very compact and sealed what prevents the damage of sensitive machine components by excessive polishing slurry.

Easy setup and correction

The patented Auto Teaching module enables a fully automated setup process of the polishing tool and the workpiece.

With the CNC controller intelligence, the contact situation of the tool and the work piece is determined. This includes the measuring of the polishing-tool length and the positioning of the lens. The procedure reduces not only the setup time but also minimizes the risk of a crash due to improper setup.

The automated detection and alignment of the polishing-tool length guarantees the precise oscillation of the tool around the radius center – the most critical parameter for high form accuracy and process stability. The reliable and precise detection of the lens and tool position enables the reproducible polishing of lenses with very thin edges and other geometric specialities.

An accurate correction of the polishing tool is accomplished, using the integrated correction spindle – with no tool change necessary! The non-productive time is reduced to a minimum.

In production, the correction spindle allows a cyclic correction of the polishing pad.

Additionally, a graphical-based form correction routine enables the operator to optimize the oscillation behavior to further minimize any form deviations.

Data communication

The system interfaces to an Ethernet network connection and to the SCHNEIDER Technology Software enable smooth and effective data exchange for setup and operation. Service is greatly accelerated by use of the remote-diagnostic tool. At the machine base, a graphical user interface assists the operator for an easy and fast completion of communication tasks with the SLP 120 E.

The polisher SLP 120 E works perfectly in conjunction with the Spheroline[®] 120 series of SCHNEIDER grinding machines.



For best use of the SLP 120 E, we offer a wide range of high-quality tools and consumables.




Work space features of the SLP 120

- The integration of the tool, workpiece and correction spindle guarantee precise and consistent results.
- __ CNC-controlled correction of the polishing tool with integrated correction spindle
- ___ No change of the correction tool
- ___ Highest correction accuracy


Benefits

- ___ Polishing of spheres with high quality and form accuracy
- ____ Fast, precise and reliable setup by Auto Teaching
- ___ Excellent performance-investment ratio __ High process stability
- ____ Flexible processing of small and midsized batches
- ___ Multi-step processing with individual parameters
- ____ Tool correction without tool change
- Computer-assisted setup
 Graphical user interface
- __ Intelligent remote diagnostics



The SLP 120 E is capable of multistep polishing with individually controlled CNC parameters.

An integrated tool correction spindle system ensures fast and flawless adjustment of the polishing tool.





technical data		
working range (max. diameter)	spherical aspherical	tool ø 220 mm 140 mm with restrictions
working range	radius	10 mm–flat
number of axes		3 (X, Z, B)
feed rate X-, Z-axis		0.01 – 15000 mm/min
positioning and repeat accuracy X-, Z-axis		+/- 0.001 mm
feed rate B-axis		0.01 – 4300 °/min
positioning and repeat accuracy B-axis		+/- 4″
tool spindle connection		25 x 42 HD
tool spindle speed range		50 – 2500 min ⁻¹
workpiece spindle connection flange	Ø	80 mm
workpiece spindle speed range		25 – 1500 min ⁻¹
power requirement		14 kW
air requirement	min.	5 bar (75 psi)
vacuum requirement		0.6 bar (9 psi)
weight machine		1150 kg (2530 lb.)
dimensions (w $x h x d$)		1400 x 1925 x 1285 mm (55 x 76 x 51 inches)
B-axis tool spindle connection tool spindle speed range workpiece spindle connection flange workpiece spindle speed range power requirement air requirement vacuum requirement weight machine	Ø	25 x 42 HD 50 - 2500 min ⁻¹ 80 mm 25 - 1500 min ⁻¹ 14 kW 5 bar (75 psi) 0.6 bar (9 psi) 1150 kg (2530 lb.) 1400 x 1925 x 1285 mm

SCHNEIDER GmbH & Co. KG

Brueckenstrasse 21 35239 Steffenberg Germany Phone: +49 (64 65) 91 44-0 Fax: +49 (64 65) 91 44-1 00 www.schneider-om.com info@schneider-om.com

ProOptics Agency Peter Watz Napoleonstock 36 35641 Schoeffengrund Germany Phone: +49 (64 45) 600 810 Fax: +49 (64 45) 600 816 www.prooptics.de kpwatz@web.de SCHNEIDER Optical Machines Inc. 5916 Stone Creek Bldg. 6, Suite 120 The Colony, TX 75056 Phone: +1 (972) 247-4000 Fax: +1 (972) 247-4060 info-us@schneider-om.com

LEYBOLD OPTICS JAPAN CO., LTD. Kazama Bldg. 19-5, Nishi-Shinbashi 2-chome, Minato-ku Tokyo 105-0003 Japan Phone: +81-(0)3-5777-5551 Fax: +81-(0)3-5777-5553 mitsutami.maeda @leyboldoptics.com Heatly & Gresham P. Ltd. E-47/4, Okhla Industrial Area, Phase II, New Delhi 110020 India Phone: +91 (11) 41 61 61 32 Fax: +91 (11) 26 38 71 71 mt@hgresham.com

Photon-Tech Instruments Co., Ltd 3F., No.209-5, Jhongcing Rd. Situn Dist. 407 Taichung City Taiwan (R. O. C.) Phone: +886 (4) 2425-9955 Fax: +886 (4) 2425-9595 www.idsvision.com.tw photon-tech@mail.idsvision.com.tw

Via Ricciarelli 13 20148 Milano Italy Phone: +39 (02) 4007 0303 Fax: +39 (02) 4009 2221 info@duered.com

Duered S. p. A.

SCHNEIDER Fascination for Innovation